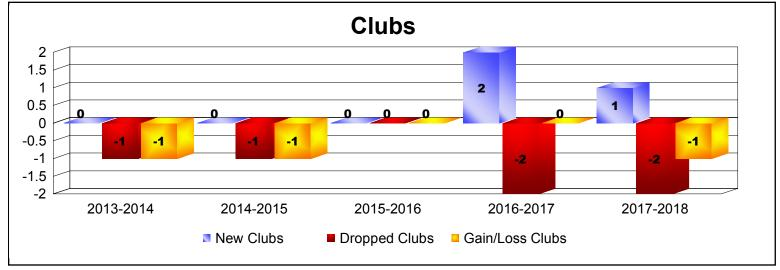
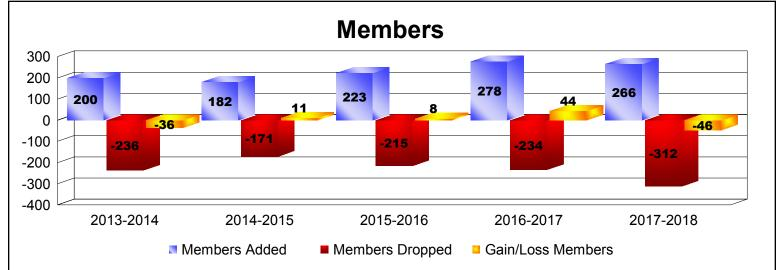
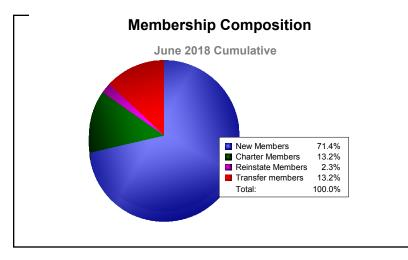
District 19 C

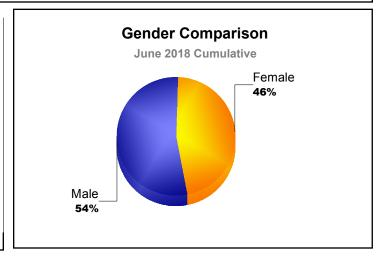
As of June 2018 Cumulative

Year	New Clubs	Dropped Clubs	Gain/ Loss Clubs	New Members	Charter Members	Reinstate Members	Transfer Members	Total Member Added	Total Members Dropped	Gain/ Loss Members
2013-2014	0	-1	-1	164	6	14	16	200	-236	-36
2014-2015	0	-1	-1	156	1	9	16	182	-171	11
2015-2016	0	0	0	194	2	12	15	223	-215	8
2016-2017	2	-2	0	186	65	14	13	278	-234	44
2017-2018	1	-2	-1	190	35	6	35	266	-312	-46
Average	1	-1	-1	178	22	11	19	230	-234	-4









MBR0065 Page 1 of 1 8/27/2018 9:21:12AM